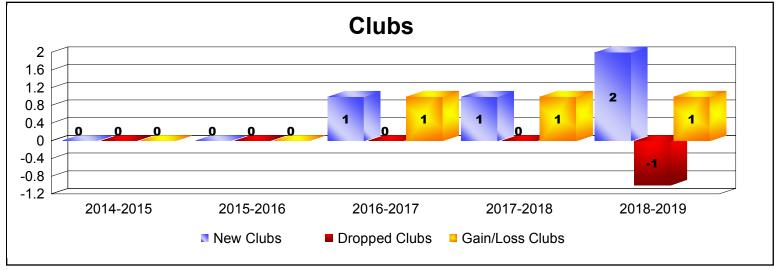
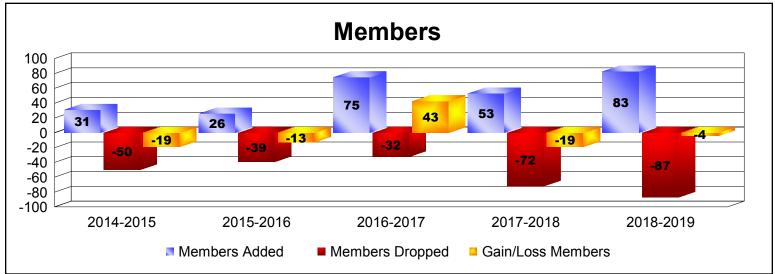
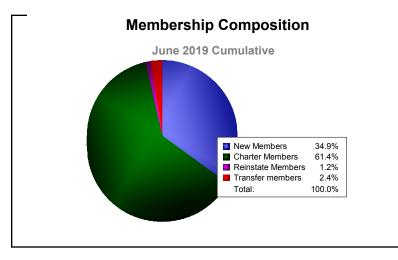
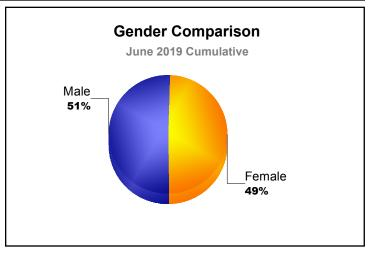
District 415 As of June 2019 Cumulative

Year	New Clubs	Dropped Clubs	Gain/ Loss Clubs	New Members	Charter Members	Reinstate Members	Transfer Members	Total Member Added	Total Members Dropped	Gain/ Loss Members
2014-2015	0	0	0	24	2	2	3	31	-50	-19
2015-2016	0	0	0	18	4	4	0	26	-39	-13
2016-2017	1	0	1	51	24	0	0	75	-32	43
2017-2018	1	0	1	30	21	1	1	53	-72	-19
2018-2019	2	-1	1	29	51	1	2	83	-87	-4
Average	1	0	1	30	20	2	1	54	-56	-2







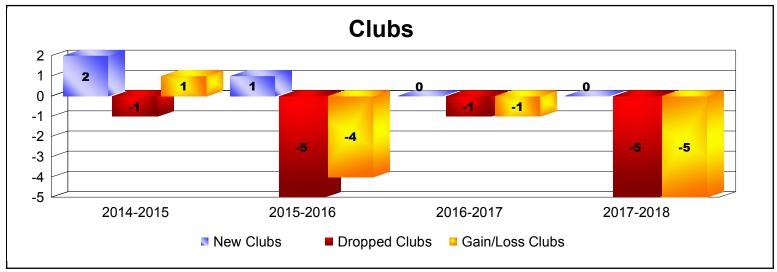


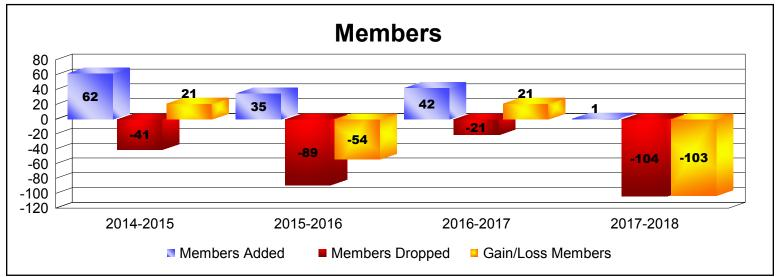
MBR0065 Page 1 of 2 10/3/2019 3:10:56PM

District 415

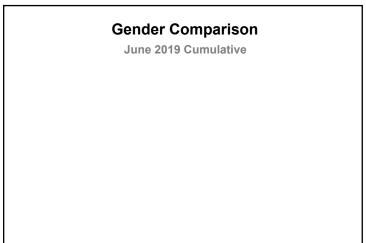
As of June 2019 Cumulative

Year	New Clubs	Dropped Clubs	Gain/ Loss Clubs	New Members	Charter Members	Reinstate Members	Transfer Members	Total Member Added	Total Members Dropped	Gain/ Loss Members
2014-2015	2	-1	1	14	43	5	0	62	-41	21
2015-2016	1	-5	-4	15	20	0	0	35	-89	-54
2016-2017	0	-1	-1	40	2	0	0	42	-21	21
2017-2018	0	-5	-5	0	0	0	1	1	-104	-103
Average	1	-3	-2	17	16	1	0	35	-64	-29









MBR0065 Page 2 of 2 10/3/2019 3:10:56PM